

Homo Abou

A bout up

Mouse

.

Cooperation

Contactus





Back to Catalog

Linear series



# Linear Series Probe Type Wireless Mini Ultrasound

Scanner

Product Origin: [Guangzhou China]

Applications:







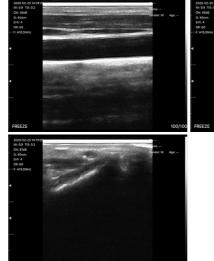






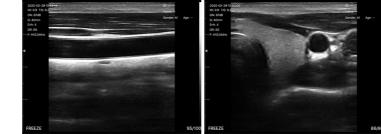


80E Frequency: 7.5/10MHz

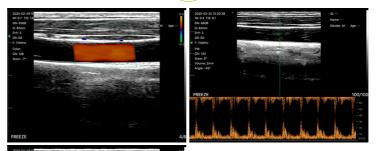




**128E**Frequency: 7.5/10MHz



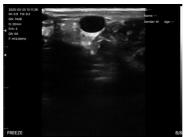






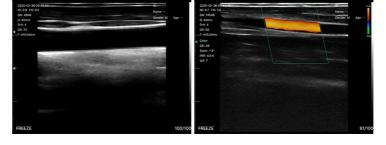








192E Frequency: 7.5/10MHz



The Sonostar wireless probe is a mini ultrasound scanner without a screen. We minimize the components of a traditional ultrasound into a small circuit board built into the probe, and showing image in smart phonetablet through Wifi transferring, image can both show in screen and tablet. Image transferring through internal wifi from probe, no need external Wifi signal.



- -Wireless type without probe cable, working freely.
- -Waterproof design, convenient for steriliz
- -Remote diagnosis convenience, capable for images transfer to doctors



White Head 192 Elements / Deep Blue 128 Elements Highend B/W (Light Blue 128 Elements), Lowend B/W (Grey Head 80 Elements) ,

7.5/10MHz(40mm width head), 10/14MHz(25mm width head), and PICC puncture kit model.

-Scanning mode: Electronic array

-Display mode: B, B/M, color doppler version with B+Color, B+PDI, B+PW -Probe element: 80/128/192

-Channel of RF circuit board: 16/32/64

-Probe frequency and scan depth, head width:

L6C: 7.5MHz/10MHz, 20/40/60/100mm, 40mm L5C: 10MHz/14MHz, 20/30/40/55mm, 40mm

L5PC/L5NC: 10MHz/14MHz, 20/30/40/55mm, 25mm

-Image Adjust: BGain, TGC, DYN, Focus, Depth, Harmonic, Denoise, Color Gain, Steer, PRF

\*\*Image regises Doses, 1907, 1977, Ocea, Depar, Iranicals, Delance, Odon Dani, Users, 1907.

\*\*Chicaplar, auto and manual, fames an est as 100/2005/001/000

\*\*Puncture assist function: the function of in-plane puncture guide line, out-of-plane puncture guide line, automatic blood vessel measure.

-Measure: Length, Area, Angle, heart rate, Obstetrics

-Image save: jpg, avi and DICOM format

-Image frame rate: 18 frames / second

-Battery working time: 3~5 hours(according to different probe and whether keep scan)

-Battery charge: by USB charge or wireless charge, take 2 hours

-Dimension: 156×60×20mm

-Weight: 220g~250g

-Wifi type: 802.11g/20MHz/5G/450Mbps

-Working system: Apple iOS and Android, Windows



Standard Configuration: Wireless Ultrasound Scanner x 1 unit, USB Charging Cable x 1pc, Carrying Bag or Aluminium Sultcase(options) x 1pc.

Optional: Stainless Steel Puncture Guide, Android or iOS Phone/Tablet, Windows PC, Wireless Power Bank, Tablet Bracket, Trolley



# Clinical valu

Precision medicalvisualization tool, first aid quick examination, basic examination, wireless ultrasound probe is not only help the medical workers to improve working efficiency, reduce labor intensity and working pressure, but also improve diagnostic confidence and treatment. Minimize diagnostic and treatment errors, complications, sequelae, medical accidents and disputes.

# Application directions

- 1. Visualization tools: invasive intervention guide, surgical and therapy guidance
- 2. Emergency inspection: ER, ICU, Wild First Aid, battlefieldrescue.
- 3. Preliminary examination: Ward Inspection, primary clinicexamination medical examination, health screening, home care, family planning, etc.
- Remote diagnosis, consultation, training: works on smart phone or tablet, easy telecommunications.

# Applicable Clini

Anaesthesia, pain, ICU, urology, nephrology, cardiology, rehabilitation, orthopedics, gynaecology, reproductive, obstetrics, neonatology, pneumology, gastroenterology, hepatological surgery, general surgery, vascular surgery, thyroid surgery, skull surgery, neurology, transplantation, ophthalmology, dermatology, emergency, nursing, inpatient, physical examination, and ER ambulance, primary care, family planning centers, family medicine, home care, nursing home, prisons, plastic surgery, small needle knife/acupuncture treatment clinic, sports medicine, battle field ambulance, disaster ambulance, etc.

# Example of usages

Puncture/intervention guide: thyroid ablation, neck vein puncture, subclavian vein puncture, and neck and arm nerves, canal of arantius, spine puncture, radial vein injection, percutaneous renal surgery guide, hemodialysis catheter/thrombosis monitoring, abortion, bile duct puncture, hydropsarticuli extraction, pain therapy and cosmetic surgery, urine catheterization. Emergency inspection:internal bleeding, Pleural effusion, peneumothorax, Atelectasis of lung, Temporal / posterior auricular fistula, pericardial effusion, Daily inspection:thyroid, breast, liver cirrhosis, fatty liver, prostate/pelvics, stroke screening, retinal artery, uterus, follicular monitoring, fetus, musculoskeletal, podiatry, fractures, varicose veins,



# Inquiry Description: Company Name: (Required) Company Name: (Required) Tel Number: (Required) E-mail: De Contact us ated to Health OR Code Tel +8820 92382095 Fersacroal Utrascound Fersacroal Utrascound Tel Number: Tel -18820 92382095 Tel +8820 92382095 E-mail: 5 sonostar@sonostar.net Fersacroal Utrascound Tel -18820 92382095 Tel -18820 92382095